

through sharing of expertise , knowledge and lessons learnt"


What recent recovery experiences are telling us

SDR

- Recovery and reconstruction efforts rebuilding risk due to non integration of DRR;
- Needs assessment not always demand driven, stake holder consultative processes weak;
- Institutions set up to manage recovery- have not led to sustained national and local capacities for disaster reduction;
- Opportunities for **Transformative Recovery** do not always happen















SDR

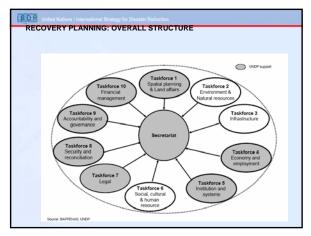
PDNA Workshop at Rome under framework of IRP :consensus to develop joint post disaster needs assessment methodology

- Main issues to be factored in:

- Main issues to be factored in: Link with humanitarian/relief and development phase: How can a needs assessment methodology best address the continuum from relief, through transitional recovery to longer term development? Risk Mitiggiton/beeds Risk Mitiggiton/beeds Risk Mitiggiton/beeds Risk Mitiggiton/beeds relief and underabilities which magnity impacts of hazards and, the specific context. Absorptive capacity : To what extent and how should the needs assessment evaluate absorptive capacity? Related to this is the need to assess institutional apacity, major institutional gaps and proritization of institutional support efforts. Government Ownership, How can the needs assessment exercise build government ownership from the start and assist in the capacity building effort? How and to which extend should government counterparts participate in needs assessment missions and subsequent follow up? Data, indicators and minitoring: How could/should a needs assessment methodology
- follow up? Data, indicators and monitoring: How could/should a needs assessment methodology address the unavailability and/or maccuracy of relevant data and likely difficulties in defining realistics and meaningful indicators and monitoring benchmarks? Relations with civil society and NGOs. What should be the role of NGOs and civil society in the needs assessment process? How to manage the trade offs between the need for speed organizations that will have an interest in how needs are defined and assessed and are likely to have a role in the reconstruction phase.

Social sector			Total	
-Housing& Human settlements -Education and cultur -Health sector	impact	Direct impact, which re impact on assets, slock valued at agreed replac prices	, property,	
Infrastructure -Energy -Water and sanitation -Transport and communication				
Productive sector -Agriculture -Trade and industry -Tourism	Indirect in	pact, which refe		
Overal/ effect -Environment -Women -Macro economics -Employment and inc	revenue, j expenditu period un recovered	revenue, public and private expenditure etc over the time period until the assets are recovered	e me	





Use of Customised Transition **Results Matrix**

- Transitional Results Matrix (TRM), which had just been completed would (a) allow development of key actions, outputs, and results for political, security, economic, and social priorities in a simple time framework; (b) clarify and manage expectations (donors, leadership, population) by indicating the timing and helping prioritization; (c) identify in advance sectoral linkages; (d) bidblict and advances on timic a lorging babind
- . •

- (c) identify in advance sectoral linkages; (d)highlight and address activities lagging behind. It is also a planning, coordination, and management tool that the national and international stakeholders can use to better prioritize actions necessary for successful recovery. Lesson learnt : Due to absence of linkages with Bupatis and Kecamatans in drawing up sector and geographically identified micro plans, it has taken long time to convert the Blue print into actionable and monitorable programmes and activities

	VISION: to be defined						
Cluster/Sector/ Theme st estimates to be	Priority Outcome or Objective	Baseline	Results by Feb 28, 2005	Results by December 31, 2005	Results by June 30, 2006		
n from separate	description: cost:	quantitative or qualitative description	action or output responsible unit: donor TA:	action or output responsible unit donor TA:	action or output responsible unit: donor TA:		
	trix can use pictographs (\checkmark achieve	1 7 1		ıtfy			
	trix can use pictographs (√ achiev f key actions, with entries for respon	1 7 1		ιήγ 			
the status o		1 7 1					
the status o		1 7 1					
the status of Infra – Energy Social – Edu		1 7 1					
the status of Infra – Energy Social – Edu Social – Health	f key actions, with entries for respon	1 7 1	d by donors.	ilding requirements explicit	illy to each time interval ca		